

Population Reach

Families Served



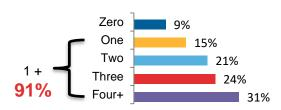
1,002

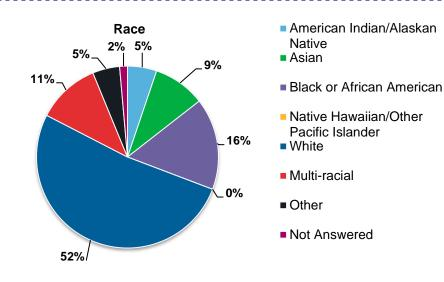
Children Served



1,079

Families with Stressors (%)





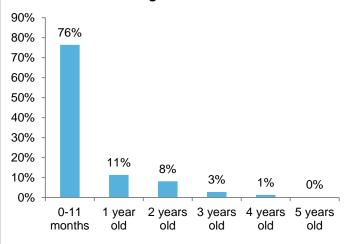
Ethnicity

26.0% Hispanic or Latino

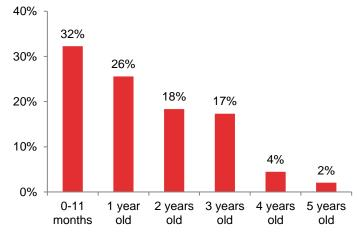
73.3% Non-Hispanic/

0.65% Not Answered

Child Age at Enrollment



Child Age at End of Program Year



34.1% Enrolled Prenatally

Accuracy of the data presented in this report is contingent upon the accuracy of APR data submitted by affiliates.

Program Services and Impact

Personal Visits

13,168



Group Connections

Average # of group connections per affiliate

415 enrolled families attended

= 24

Immunizations



74%

of 19–35 month olds reported up-to-date

Family-Centered Assessment



Goals Documented



Resource Connections



Developmental Screening



110 referrred this program year for further assessment based on screening/review

65 received follow-up services this program year

Health Review



524 Potential delays/ concerns identified

Developmental 194

Social-emotional 54

Hearing 62

Vision 167

Physical Health 47

Parent Educators

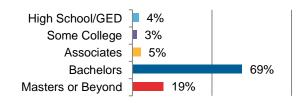


Total **75**

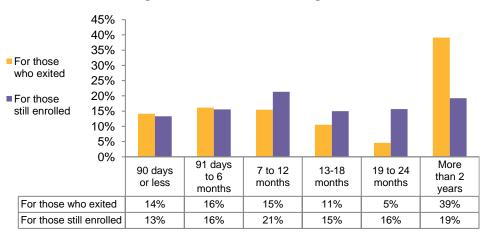
Full-Time 65

Part-time 10

Parent Educator Level of Education



Length of Time Enrolled in Program



Waitlist and Family Retention

82% Family Retention Rate

Family Retention
Rate (excluding
families who
moved out of
service area)

139 Families on waitlist

NOTE: Retention rates are based on one year of data.

Accuracy of the data presented in this report is contingent upon the accuracy of APR data submitted by affiliates.